U.S. Army Heat Treatment Experiences: From Cockroaches to Nematodes

Brian C. Zeichner

Alfred Lynn Hoch, Zia Mehr, Daniel Topp, Donald Wood, Christina Hutchinson

U. S. Army Center for Health Promotion and Peventive Medicine



Facility Preparation

- Shut off all equipment
- Remove
 - Perishables, Spices, Bread, Fruit
 - Compressed gas cylinders
 - Flamables
 - Computers, TVs
- Applied Gentrol, insect growth regulator



Clear the floor

Prevent





Escapes

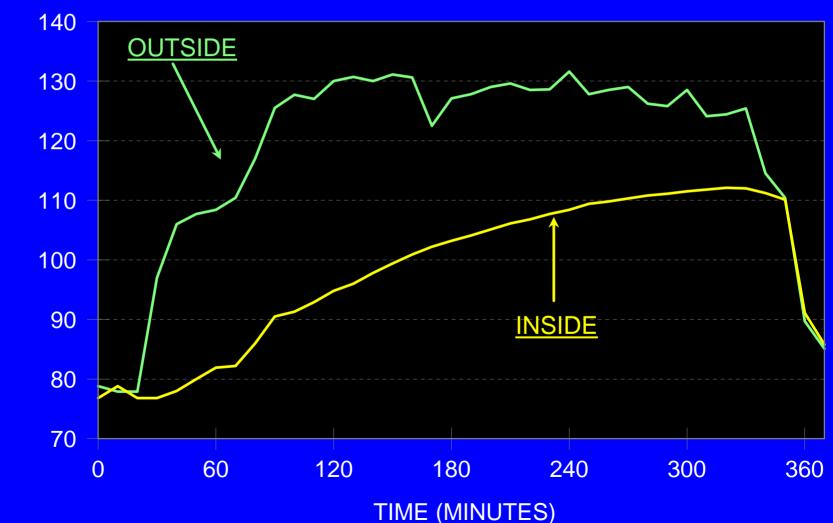






SPRINKLER HEAD: TEMPERATURES INSIDE AND OUTSIDE OF INSULATOR

TEMPERATURE (F)



Corral





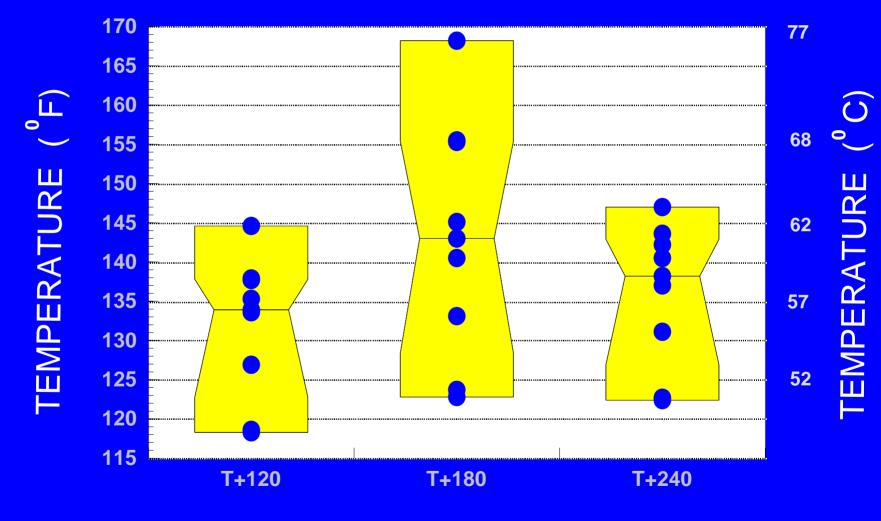
Heat

Setup Heaters



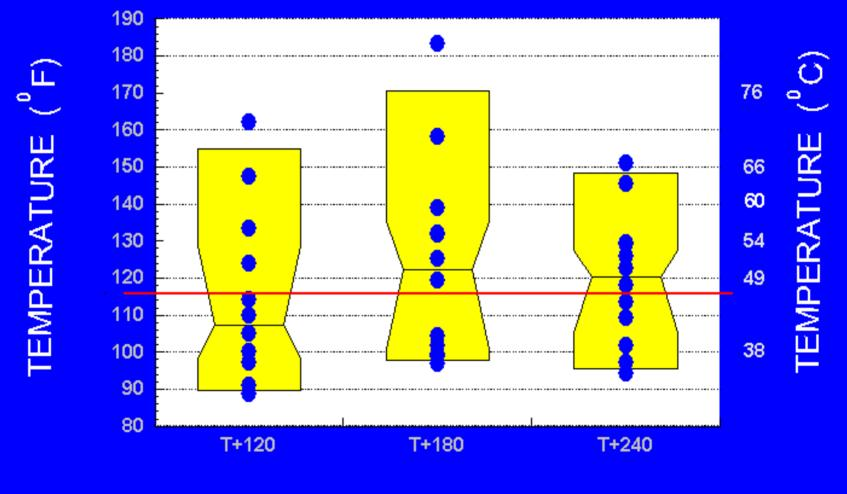


VARIATION OF CEILING TEMPERATURES



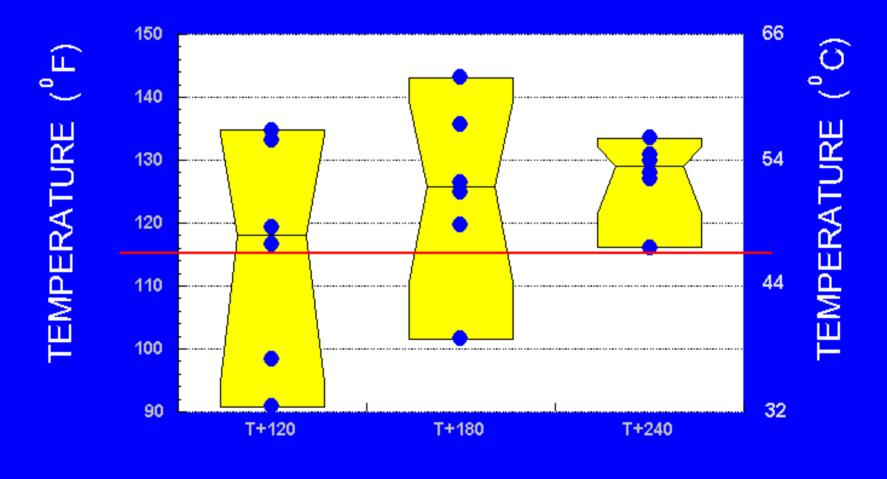
TIME (MINUTES)

VARIATION OF FLOOR TEMPERATURES



TIME (MINUTES)

VARIATION OF HARBORAGE TEMPERATURES



TIME (MINUTES)



4 –6 Hours Dead Cockroaches



Vacuum the Living







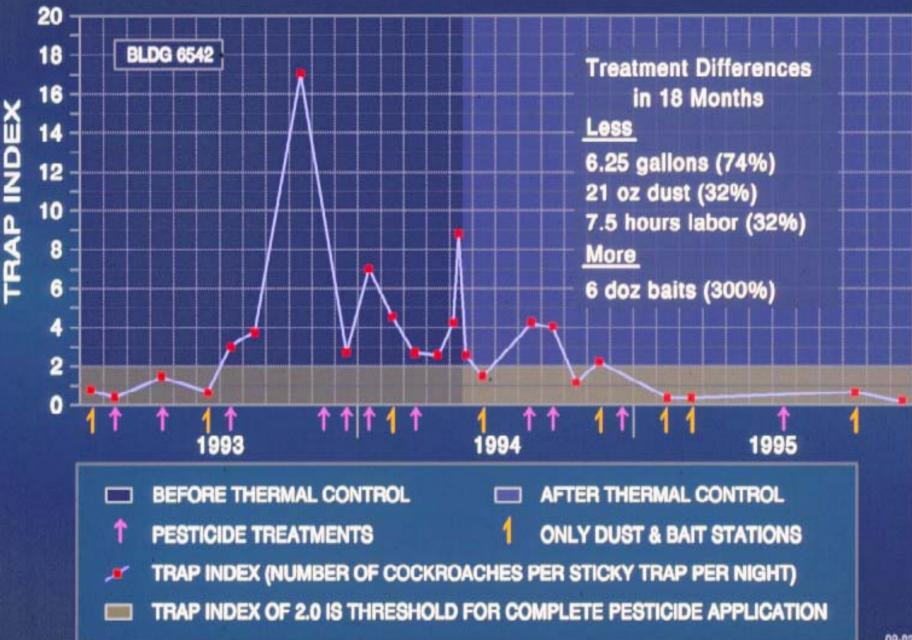
THERMAL CONTROL TRAP INDEX BEFORE AND AFTER 79.0 45.8 20 **BLDG 237** Treatment Differences 16 in 18 Months Less 12 20 gal residual (95%) 21 labor hours (64%) 10 More 2 oz dust (6%) ŝ 2.5 dozen bait stations (62%) 0 1991 1992 1993 1994 1995 **BEFORE THERMAL CONTROL** AFTER THERMAL CONTROL **PESTICIDE TREATMENTS ONLY DUST & BAIT STATIONS** TRAP INDEX (NUMBER OF COCKROACHES PER STICKY TRAP PER NIGHT) TRAP INDEX OF 2.0 IS THRESHOLD FOR COMPLETE PESTICIDE APPLICATION

20 18 **BLDG 6552** Treatment Differences in 14 Months 16 XIION Less 14 5 gal residual (91%) 12 18 oz dust (67%) 10 **TRAP** 8 hours labor (53%) 8 6 2 0 1993 1994 1995 **BEFORE THERMAL CONTROL** AFTER THERMAL CONTROL î **PESTICIDE TREATMENTS ONLY DUST & BAIT STATIONS** TRAP INDEX (NUMBER OF COCKROACHES PER STICKY TRAP PER NIGHT) . TRAP INDEX OF 2.0 IS THRESHOLD FOR COMPLETE PESTICIDE APPLICATION

THERMAL CONTROL TRAP INDEX BEFORE AND AFTER

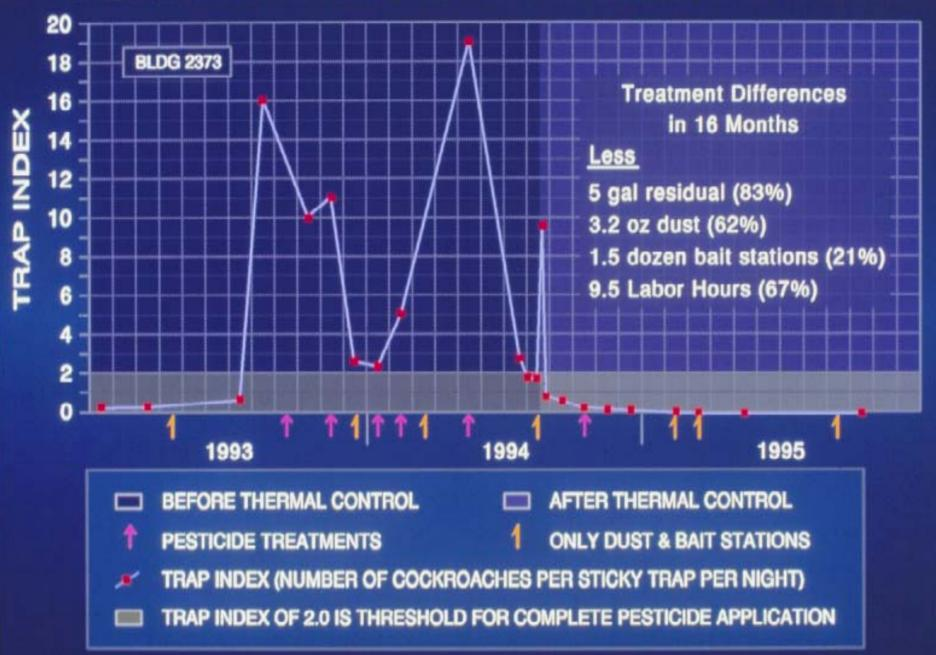
09-02181

THERMAL CONTROL TRAP INDEX BEFORE AND AFTER

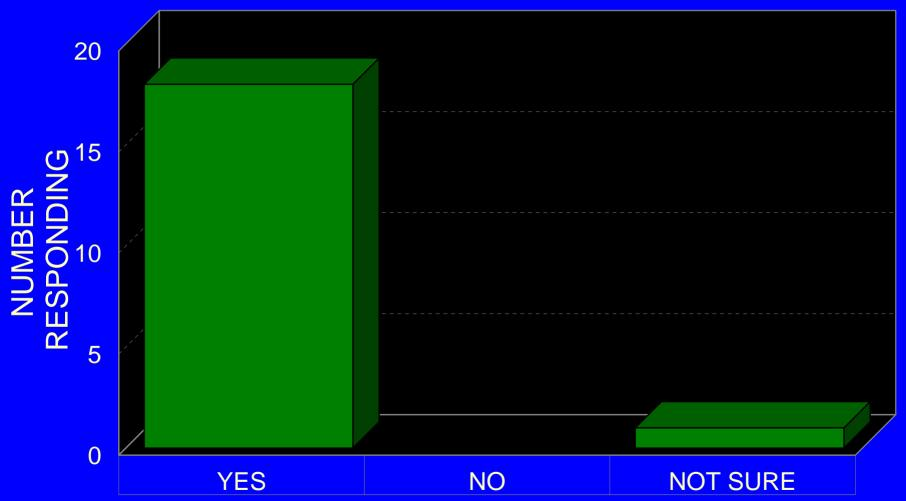


09-02081

THERMAL CONTROL TRAP INDEX BEFORE AND AFTER



SHOULD METHOD BE OFFERED TO OTHER FACILITIES



Process Detailed

http://chppm-www.apgea.army.mil/ento/TG208/TOC.HTM

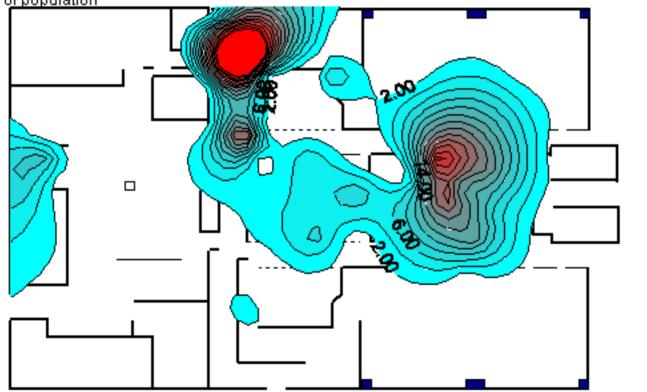
Why So Effective

- Heat penetrates all equipment harborage
- Vacuum and Gentrol® were an excellent complement
- Perhaps?
 - Population reduced below growth threshold
 - Interferes with chemical communication
- Vacuuming and/or selective equipment heating may be viable stored product pest approach

GERMAN COCKROACH POPULATION CONTOURS

3.6 COCKROACHES/TRAP/NIGHT

Contours 2 or greater 96% of population



30.00 28.00 26.00 24.00 22.00 20.00 18.00 16.00 14.00 12.00 8.00 6.00 4.00 2.00

Selective Equipment Heating

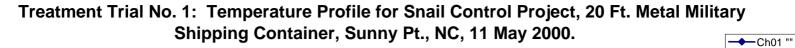


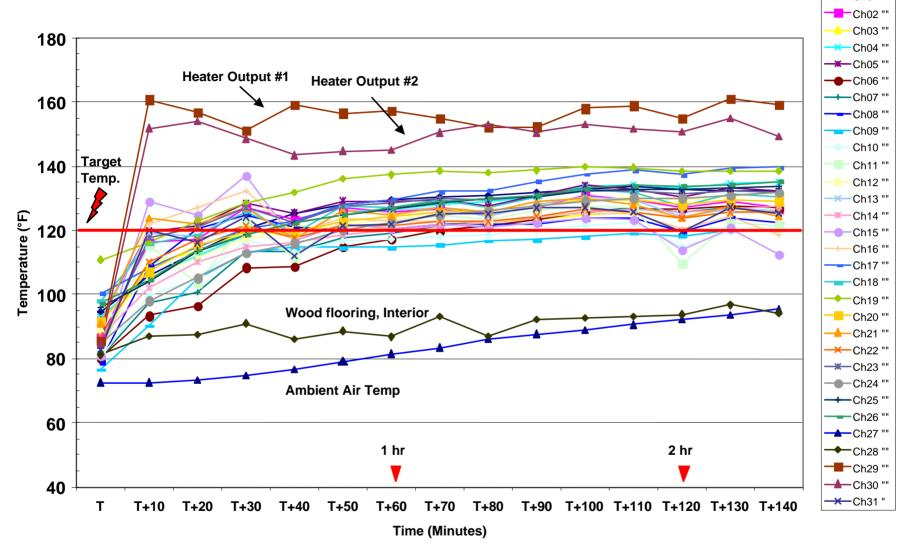


- Exotic Turkish land snail (Monaca syriaca)

Native land snail (Succinea camestris)







Snail Trial Conclusions

- Laboratory studies of thermal death point needed
- We can heat the exterior of containers in a windproof enclosure
 - Quickly 2 3 hours
 - Without damaging contents inside
 - Inexpensively, \$25 energy cost

Thermal Chamber

- Collaborative effort with Topp Portable Air and Defense Logistics Agency
- Goal: Find an alternative to fumigation for commodity pest



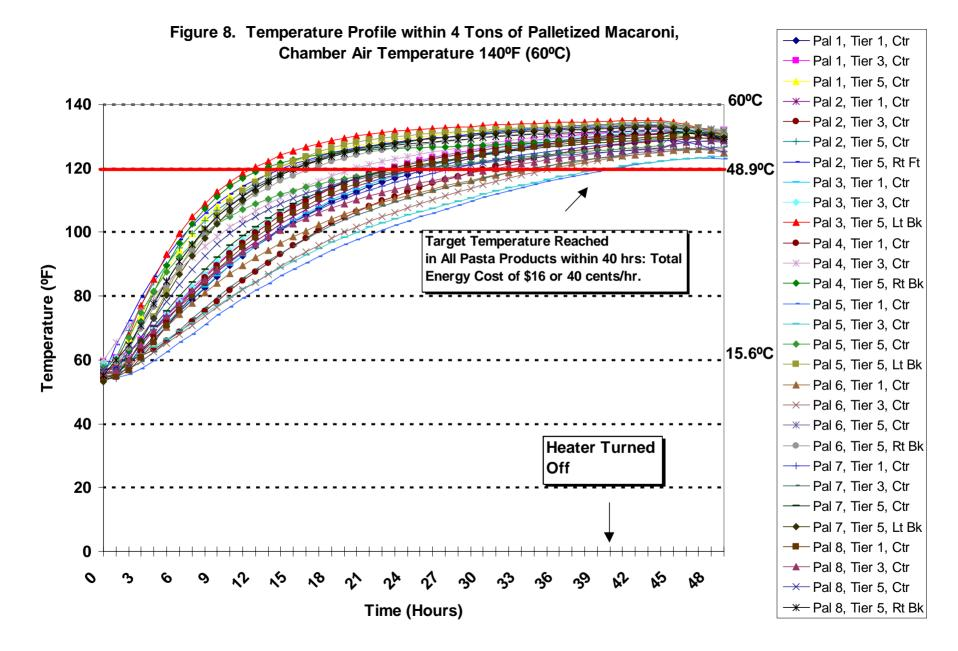


Eight Pallets of 20-lb Poly Pack Boxes of Macaroni – 4 Tons









2nd Generation Thermal Chamber Results

- All product meet target temperature without exceeding the upper limit
- All insects dead
- No degradation of taste, color, or cooking characteristics
- Simple inexpensive operation





Pine Wilt Disease

Pine Wood Nematode (*Bursaphelenchus xylophilus* (pine chips, unseasoned lumber, packingcase wood)

Insect Vectors: Bark Beetles and Sawyer Beetles (pallets, crates, dunnage)

USA Distribution: 36 States

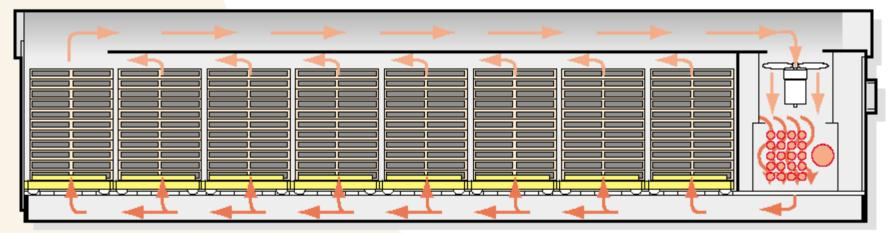
International Distribution: Canada, Mexico, Japan, China, S. Korea

Effective October 2001, wood packing entering European Union must be <u>heat treated to 56° C</u> <u>for 30 minutes</u>

Whitespotted sawyer

PEST-HEAT® Thermali Pest Management Champer Patent Pending

PEST-HEAT[™] Precise Airflow Design Reduces Treatment Time



Airflow design is covered by multiple pending patents.





DLA USAGE TO DATE

- Chamber at DDC East and West,
- Oct 01 Nov 03
- 600 loads
 - average of 3,100 board feet per load
 - 1.86 million board feet treated
- Replacement cost
 - Average of \$0.75 per board foot
 - \$ 1.3 million in wood alone

Fumigation

- Only methyl bromide approved
 - Vikane® data to be submitted this spring
- Methyl bromide
 - Schedule
 - 3 lbs per 1,000 ft³ for 16 hours > 70° F
 - 4 lbs at 50° to 70° F
 - 4,680 lbs of methyl bromide saved to date
 - At 3 lb rate 7.8 lbs per load x 600
 - If half the year below 70° F then 5,460 lbs saved

Cost Estimate Heat Versus Fumigation

- \$70,000 2 thermal chambers
- \$9,000 energy cost, 600 x \$15
- \$12,000 4, 40 foot
 Containers
- \$120,000 contract fumigator, 600 x \$200

• \$80,000

• \$132,000

Heat for PWN Control

- Simple and convenient ightarrow– in-house staff 3 runs fa **e**1 hgate per load ingate enminated by DLA ns - not affect pallet service life Meets international standards
- Additional information: <u>http://pestheat.com</u>
 180 to 600 pallet capacity

THERMAL PEST CONTROL

- Clearly it has a place
- Move a lot of controlled hot air quickly
- Recognize it's limitations